



LC-103H

1-channel AC Digital Input and 3-channel Relay Output Lighting Control Module with High Power Relay Output

Introduction

The LC-103H is an easy-to-use lighting control module that requires no specialist skills to install and operate, and no software is needed in order to control the DO channels.

The LC-103H provides 1 channel for digital input (photo couple isolation) and 3 channels for relay output. All output channels are form A type relays, while the input channel is based on a sink-type using a wire connection. The input channel can directly control a 3-channel relay ON and OFF sequence without requiring a remote host controller. 4 kV ESD protection and 5000 Vrms intra-module isolation are also provided.

When required, communication with the LC-103H is programmable based on the DCON & Modbus RTU protocol, and an added benefit is that different addresses can be set for DCON & Modbus RTU communication via hardware configuration.

System Specifications

Communication		
Interface	RS-485	
Format	N, 8, 1	
Baud Rate	9600 bps	
Protocol	Modbus RTU /DCON	
Node Addresses	1~31	
Connector RJ-11		
LED Indicator/Display		
Power	1 LED as Power Indicator	
EMS Protection		
ESD (IEC 61000-4-2)	±2 kV Contact for each Terminal	
ESD (IEC 01000-4-2)	±4 kV Air for Random Point	
EFT (IEC 61000-4-4)	±2 kV for Power	
SURGE(IEC 61000-4-5)	±2 kV for Power	
Power Requirements		
Input Voltage Range	10 ~ 30 VDC	
Consumption	0.5 W Max.	
Connector	RJ-11	
Mechanical		
Dimensions (W x L x H)	72 mm x 100 mm x 59 mm	
Installation	DIN-Rail	
Environment		
Operating Temperature	-25 ~ +75°C	
Storage Temperature	-30 ~ +75°C	
Humidity	10 ~ 95% RH, Non-condensing	

Features

Provide High Power Relay Output to turn ON/OFF the Ligh	nting
Support Lighting Module (Max.):	
Incandescent Lamp: 40 W/ 220 VAC * 8 Sets	
LED(Electronic ballast): 40 W/ 220 VAC * 10 Sets	
Isolated AC Digital Input	
Made from fire retardant materials (UL94-V0 Level)	
5000 VDC Intra-Module Isolation	
±2 kV Surge ,±4 kV ESD and EFT Protection	
Supports Modbus RTU and DCON Protocols	
Low power consumption	
DIN-Rail mounting	

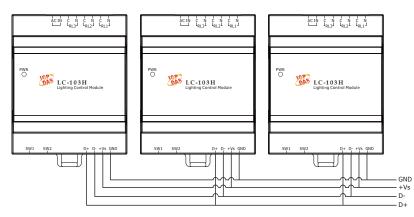
Applications



I/O Specifications

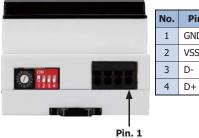
Digital Input		
Input Channels	1	
Туре	90 ~ 240 VAC	
On Voltage Level	65 VAC	
Off Voltage Level	56 VAC	
Input Impedance	68 KΩ, 1 W	
Isolation	5000 Vrms	
Function	Local and Remote Direct Control Relay ON/OFF and Remote Status Monitoring	
Relay Output		
Output Channels	3	
Туре	Power Relay, Form A (SPST N.O.)	
Operating Voltage	250 VAC or 30 VDC	
Max. Load Current	16 A (Res. Load)	
Max. Edda Carrent	(1).250 VAC (Recommend Working Current 1.5 A)	
Operate Time	10 ms Max.	
Release Time	5 ms Max.	
Electrical Life	120,000 ops.	
(Resistive load)		
Mechanical Life	5,000,000 ops.	
Application	(1).Incandescent Lamp: 40W/ 220VAC * 8 Sets	
Specification	(2).LED(Electronic ballast): 40W/ 220VAC *10 Sets	
Safety Approval	UL/CUL, TÜV	
Power-on Value	-	
Safe Value	-	

Power and communication





🖿 Pin Assignments




L	No.	Pin	Function
	1	GND	Ground
	2	VSS	Power Supply
ſ	3	D-	RS-485 Data-
	4	D+	RS-485 Data+

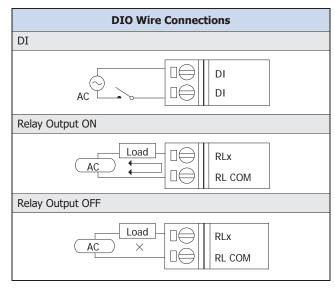
Pin. 1

	No.	Pin	Function	
	1	RL.N	DO1 DI 1 Dolov Output	
	2	RL.C	DO1 RL1 Relay Output	
	3	RL.N	DO2 DI 2 Deleu Outeut	
	4	RL.C	DO2 RL2 Relay Output	
	5	RL.N	DO2 DI 2 Dalay Output	
	6	RL.C	DO3 RL3 Relay Output	
-	7	AC_IN	DI Wat Contact Input Channel	
	8	AC_IN	DI Wet Contact Input Channel	

Function Diagram



Wire Connections



Ordering Information

LC-	10	3H
-----	----	----

1-channel AC Digital Input and 3-channel Relay Output Lighting Control Module with High Power Relay Output

Accessories

1 = 1 = 1	tM-7520U CR	RS-232 to RS-485 converter (RoHS)
Hi to	tM-7561 CR	USB to RS-485 converter (RoHS)

I-7514U CR	4-channel RS-485 Hub (RoHS)
TPD-280 CR	2.8" Touch HMI device with RS-485 (RoHS)