ADAM-3651

8-ch Digital Input Module

Caution:

When connecting jumpers or installing the card, you should disconnect the power to prevent surges damaging sensitive electronic components.

Packing List

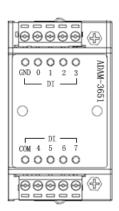
Before installation, make sure that you have received the following:

- ADAM-3651 Product
- ADAM-3651 Startup Manual

If anything is missing or damaged, contact your distributor or sales representative immediately.

Overview

The ADAM-3651 provides 8-ch isolated digital input for users to determine the state of limit switches or receive remote digital signals. This module can be used with ADAM-3600 Series Intelligent remote terminal unit, with wide temperature range and wireless function



Notes

For more information on this and other Advantech products, please visit our websites at:

http://www.advantech.com

For technical support and service:

http://www.advantech.com/support/

This startup manual is for ADAM-3651.

Part No: 2003A65100

1st Edition October 2015

Specifications

System Functions

• Digital Input Channels: 8 differential

• Input Type: Sink(Wet contact)/Counter

• Wet Contact Input: Logic Level 0: 0 ~ +5 V Logic Level 1: +11~30 V

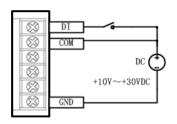
Rated Voltage: 12/24 V_{DC}
 Rated Input Current: >5mA@12 V_{DC}

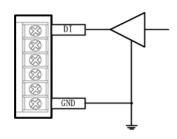
>10mA@24 V_{DC}
• Pulse Input Frequency 150Hz

• Over Voltage Protection: $+40~V_{DC}$ • Isolation Voltage: $2,000~V_{DC}$ • Power Consumption: 1~w• Operating Temp.: $-40~70^{\circ}C$

• Warranty: 2 years

Application Wiring



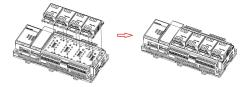


Installation

1. Remove the cover of extension slot on the ADAM-3600



2. Install ADAM-3651 on the extension slot, please note that the connector must be perfectly match, and then fix the two screws.



3. Fix the terminal block

